Performance Testing of the RJ-45 Connector

Ron Riedel Electronic Products and Systems Group Hewlett-Packard Company Loveland, Colorado



Requirements for a Strain Gauge Connector

- Reliable, rugged construction
- Stable performance in a wide variety of environmental conditions. In particular, contact resistance must remain low and stable, and thermoelectric effects must be minimized.
- Latching
- Easy to terminate
- Low cost of purchase, installation, and maintenance



Key Question -Does it stay connected?

- Most important parameter is connector <u>resistance</u>, particularly for 1/4 bridge measurements.
- Stability over various environmental conditions:
 - Temperature
 - Humidity
 - Vibration



Test Goals

- Goal was **NOT**:
 - To thoroughly characterize all electrical aspects of the RJ-45 connector.
- Goal WAS:
 - Determine if connector maintains its integrity through a wide variety of environmental conditions.
 - Characterize actual performance in a typical "real-world" situation; 350 ohm 1/4 bridge configuration.



RJ-45 connector specifications - AMP performance criteria (1)

- AMP document 108-1163 (spec) and 501-91 (test report)
 - Available on AMP web site (www.connect.amp.com)
- General criteria for all tests:
 - 40 connectors
 - Resistance change < 30 mOhms</p>



RJ-45 connector specifications - AMP performance criteria (2)

- Temperature
 - 25 cycles of -40 degC to +60 degC;
 - 1 minute transition, 30 minute dwell at temperature
 - 1 day total test time
- Humidity
 - 10 cycles of +4 to +60 degC, 95% RH.
 - 24 hours/cycle (10 days total time)



RJ-45 connector specifications - AMP performance criteria (3)

- Vibration
 - 10 Hz to 50 Hz, sinusoid, .06 inch.
 - -.62g@10Hz, 15g@50Hz
 - 15 minutes in each of three axes. (45 minutes total)
 - No discontinuities > 1 uSecond
- Durability
 - 750 cycles, mating and un-mating
 - 500 cycles/hour (1.5 hours total time)



RJ-45 connector specifications - AMP performance criteria (4)

- Pull
 - Cables, w/ plugs attached, loaded with 17 lbf, mated to jacks
 - Jacks rotated 45 deg in each direction.



AMP published qualification **results**: (501-91)

- No visible damage to any connectors after all tests.
- Resistance measurement after all tests.
 - All connectors met +/- 30 mOhm spec
 - Average resistance change was 1-3 mohms
 - Max-min changes were typically +/-15 mohms; up to 29 mOhms (largest change after thermal shock)



Hewlett-Packard's Testing (1)

- R&D lab temperature test
 - +25 degC to + 85 degC; 8 hours at +85 degC
- Standard Class B environmental test regime
 - Temperature
 - -5 degC to +60 degC over 2 day period
 - Humidity
 - 40 degC/95% R.H. for 5 days.



Hewlett-Packard's Testing (2)

- Standard Class B environmental test regime (cont)
 - Vibration
 - -1 hour lo-level random (.2g RMS)
 - -30 minutes swept sine (5-500 Hz, .5g RMS),5 minute dwell at resonances.
 - -15 minutes hi-level random (2g RMS)
 - -Cables unsupported during test to maximize connector vibration and stress.

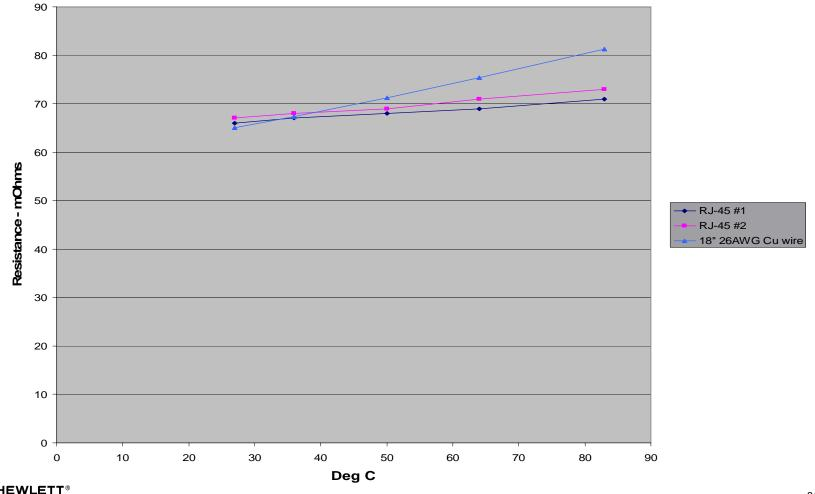


Test Results - R&D lab temperature test

- +25 to +85 deg C
 - -5.7 mohm change over 25-85 deg C range
 - -65 mohm nominal resistance includes ~ 6 inches of #26 AWG lead wire. (lead wire accounts for 20 of the 65 mOhms)
 - -.15%/deg C resistance change about 40% of the tempco of copper wire.



RJ-45 Resistance vs Temperature



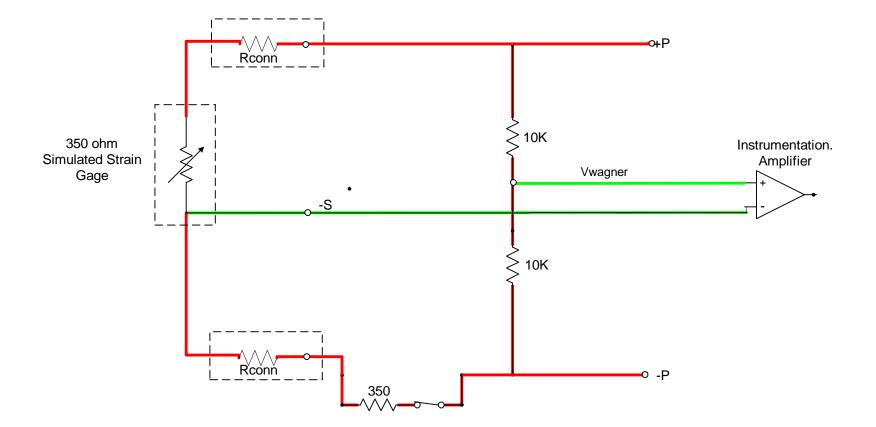


Test Results - Environment lab temperature test

- -5 to +65 deg C
- Connector configured as a 350 ohm 1/4 bridge
 - < 6 ue apparent strain shift over temperature range
 - Equivalent delta resistance change < 4.2 mOhms

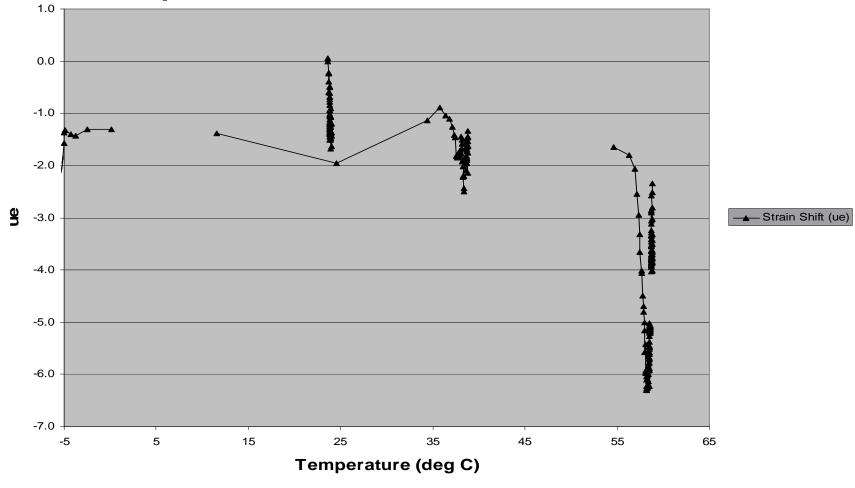


Test Configuration - Simulated 350 ohm 1/4 bridge





Apparent Strain Shift vs Temperature



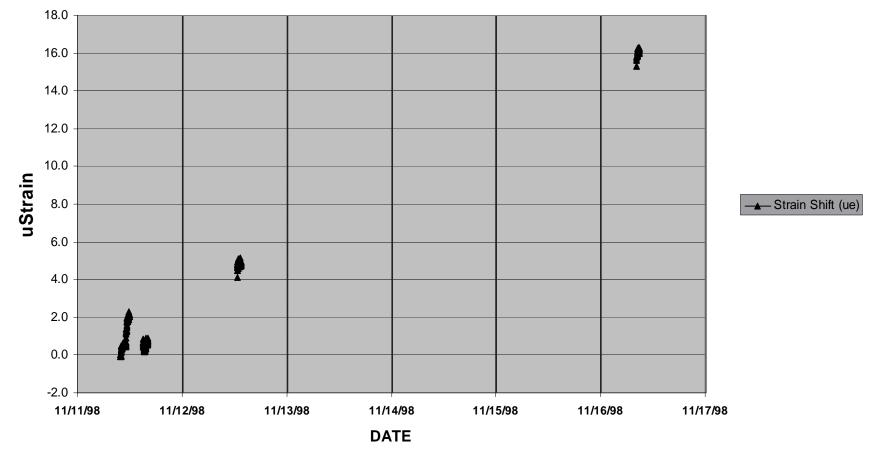


Test Results - Humidity

- 5 days, 40degC/95% R.H.
- Connector configured as a 350 ohm 1/4 bridge
 - ~ 16 ue shift over 5 days; equivalent to ~ 10 mhom resistance change.
 - Believed to be caused by Wagner voltage shift



Apparent Strain Shift vs. Humidity

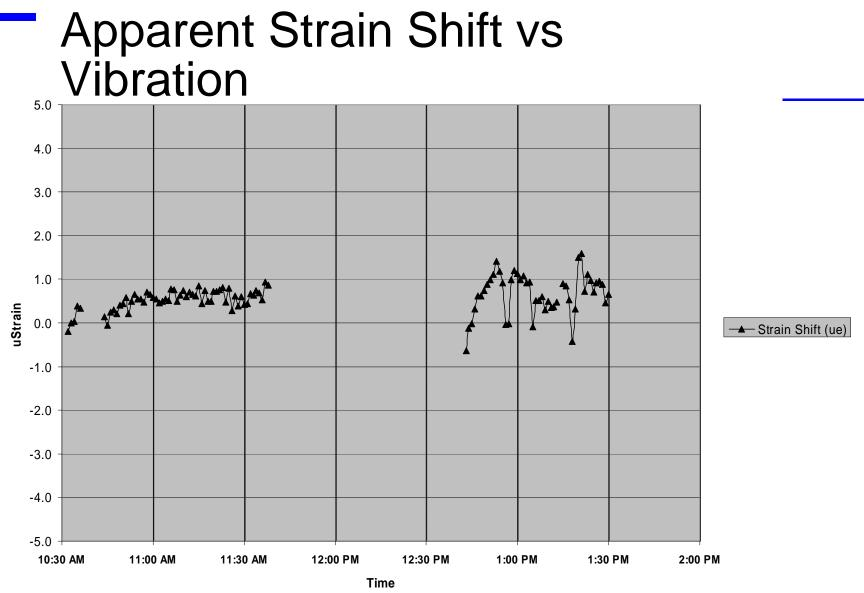




Test Results - Vibration

- Tests done AFTER 5 days in humidity
 Opportunity for corrosion
- Connector configured as a 350 ohm 1/4 bridge
 - Lo level vibration readings varied < 1 ue</p>
 - Hi level vibration readings varied -.5/+1.5 ue (2ue P-P)
 - Equivalent resistance change .35-1.2 mOhm







Test Results - the "Wiggle Factor"

- RJ-45 connectors allow some motion between the mating parts, even when fully seated and locked.
 - Tested 4 different connectors, connected as 350 ohm 1/4 bridge.
 - Typical strain reading changed 2-3 ue as connector is moved; maximum was 5 ue, tends to return to original value after several seconds.
 - Equivalent resistance change 1.4-3.5 mOhms.



Conclusions:

- Based on our tests, the RJ-45 demonstrates:
 - Stable and predictable contact resistance over temperature
 - Stable contact resistance even in moderate to severe vibration
 - -Lo sensitivity to the effects of humidity



Recommendations for use:

- Buy good quality connectors; gold-plated. They're not_ expensive, so don't cut corners here.
- Minimize strain and vibration of the connector by properly securing the cables. Cable management hardware is available from the telecom industry; see your local IT telecom closet.
- Get a good tool for attaching the plugs to the cables.
- Use the long strain-relief boots with the latch protector.
- Don't step on the plugs; you can damage the plastic "fins" between the connector fingers, and cause connection problems. The good news: a damaged connector is cheap and easy to replace.

